

Fig. 1

•

.

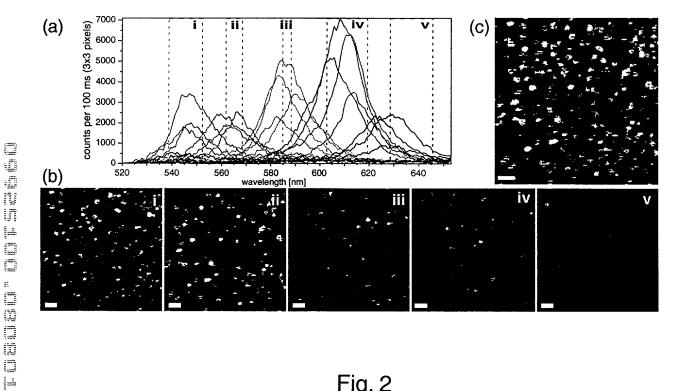
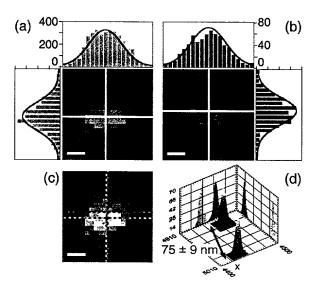


Fig. 2





•

~

.

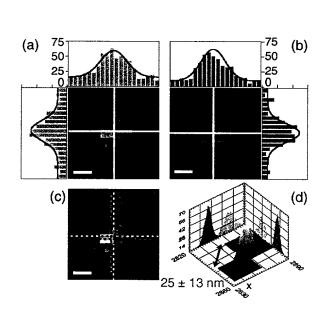


Fig. 4

.,

.,

4

a		69 ± 20 nm
	na n	
b		59 ± 13 nm
18.		tin an
C		50 ± 15 nm
> ? *	i districi Sist	a spand off Brown in 1912 - Carlos Angelona angelona angelona 1912 - Carlos Angelona
*** *****		11. 203 a

·۶-

Fig. 5

×

J